



03 February, 2020

Shalby/SE/2019-20/76

The Listing Department
National Stock Exchange of India Ltd
Mumbai 400 051.

Scrip Code: SHALBY

Through: https://www.connect2nse.com/LISTING/

Corporate Service Department **BSE Limited** Mumbai 400 001.

Scrip Code: 540797

Through: <a href="http://listing.bseindia.com">http://listing.bseindia.com</a>

Sub: Investor Presentation for the Third quarter & nine months ended 31 December, 2019 - Disclosure under Regulation 30 of SEBI (Listing Obligations and Disclosure Requirements), Regulations, 2015 ("the SEBI LODR")

### Dear Sir / Madam,

We are submitting herewith Investor Presentation on financial & operational performance of the Company for the Third quarter & Nine months ended 31 December 2019, which is also being made available on our website in the Investors section.

We request to take the same on your records and disseminate the same to the members.

Thanking you,

Yours sincerely, For **Shalby Limited** 

Jayesh Patel

Company Secretary & Compliance Officer

Mem. No: ACS14898

Encl.: as above

Regd. Off.: Opp. Karnavati Club, 5 G Road, Ahmedabad – 380015 (India)

Tel. No.: (079) 40203000 | Fax: (079) 40203109 | www.shalby.org | info@shalby.org

Regd. No.: 061000596 | CIN: L85110GJ2004PLC044667



# INVESTOR PRESENTATION

Q3FY20

SHALBY MULTI-SPECIALTY HOSPITALS





SHALBY LIMITED (BSE CODE: 540797 | SHALBY, NSE CODE: SHALBY)

A leader in Joint Replacement surgeries in India with an established chain of multi-specialty tertiary care hospitals.

### **DISCLAIMER**



No representation or warranty, express or implied is made as to, and no reliance should be placed on, the fairness, accuracy, completeness or correctness of such information or opinions contained herein. The information contained in this presentation is only current as of its date. Certain statements made in this presentation may not be based on historical information or facts and may be "forward looking statements", including those relating to the Company's general business plans and strategy, its future financial condition and growth prospects, and future developments in its industry and its competitive and regulatory environment. Actual results may differ materially from these forward-looking statements due to a number of factors, including future changes or developments in the Company's business, its competitive environment and political, economic, legal and social conditions in India. This communication is for general information purpose only, without regard to specific objectives, financial situations and needs of any particular person. This presentation does not constitute an offer or invitation to purchase or subscribe for any shares in the Company and neither any part of it shall form the basis of or be relied upon in connection with any contract or commitment whatsoever. The Company may alter, modify or otherwise change in any manner the content of this presentation, without obligation to notify any person of such revision or changes. This presentation can not be copied and/or disseminated in any manner.





# **CORPORATE FACTS**



# **OPERATIONAL PERFORMANCE**



# FINANCIAL PERFORMANCE



# **OTHER KEY UPDATES**

### RECENT RECOGNITION





# AWARD AT ADVANTAGE HEALTH CARE INDIA - 2019 SUMMIT



Shalby Multi-specialty hospitals has been conferred with the "Medical Value Travel Specialist Hospital Awards-2019",in the category-Orthopedics (Joint Replacement), at Advantage Health Care India-2019 Summit, organized by the Ministry of Commerce and Industry, Govt. of India and FICCI, from 13<sup>th</sup> to 15<sup>th</sup> November, 2019 at Greater Noida.



The award and citation were presented by Mr Vinod Zutshi, Former Secretary, Ministry of Tourism, Government of India, and Dr Narottam Puri, Adviser MVT & Health Services, FICCI, and Exchairman, NABH.





# **CORPORATE FACTS**





### **CORPORATE PHILOSOPHY**



### VISION

Exceeding expectation from health

### MISSION

Leveraging global leadership in Joint replacement to establish multi-specialty care across geographies

# **ELITE** :OUR CORE VALUES



### **E**XCELLNACE

We work with an intent to achieve excellence in whatever we do



### **L**EARNING

We continuously learn, evolve & constantly look for newer and more efficient ways to achieve our goals.



### **INTEGRITY**

We always do the right thing, even when no one is watching



### **T**EAMWORK

We work together for one objective: Patient satisfaction



### **E**MPATHY

We do everything possible for our patient's well-being, safety, comfort & happiness

# HISTORIC EVOLUTION



Year	1994	2004	2007	2011	2015	2017	2019
	<b>O</b>	····O		·····O			
Bed Capacity	6	27	228	594	1070	2012	2012
# of Hospitals	1	1	2	4	6	11	11
Key Milestones	Started professional practice with a 6-bed facility (Vijay Shalby)	Revenue growth – 100 times in first 10 years Incorporation of Company	<ul> <li>Operationalize d First Multi specialty Hospital of the group Shalby SG</li> </ul>	<ul> <li>Acquired Shalby Vapi</li> <li>Acquired Krishna Shalby</li> </ul>	<ul> <li>Commissioned Shalby Jabalpur</li> <li>Commissioned Shalby Indore</li> </ul>	<ul> <li>Bed capacity grown 10 times in 10 years – to 2012 beds.</li> <li>Commissioned: Shalby Jaipur Shalby Naroda Shalby Surat Shalby Mohali</li> <li>Went public through IPO on BSE &amp; NSE.</li> </ul>	■ Started implementation of advanced Hospital Information System (HIS) & SAP ERP

### **CORPORATE FACTS**





Hospitals



Operating bed to total bed capacity



2012

Total Bed Capacity



Bed Occupancy (based on 985 census beds)



1200

Operational beds



12 year CAGR Revenue



**\*\*\*** 3000+

Human Resource (Doctor + Staff)



36%

12 year CAGR EBITDA



1500+

Surgeries per month



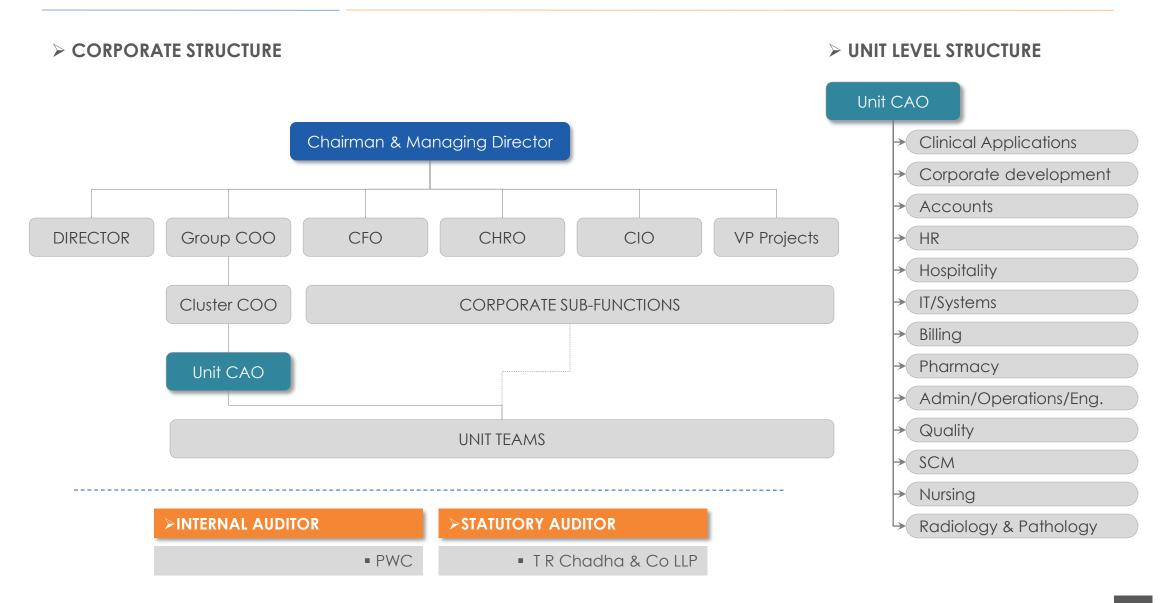
Patients served per month

Higher Double-digit return ratios against industry trend

Consistently superior ROCE of mature hospitals

### **ORGANISATION STRUCTURE**





### **EMINENT LEADERSHIP**





**Dr. Vikram Shah**Chairman & Managing Director

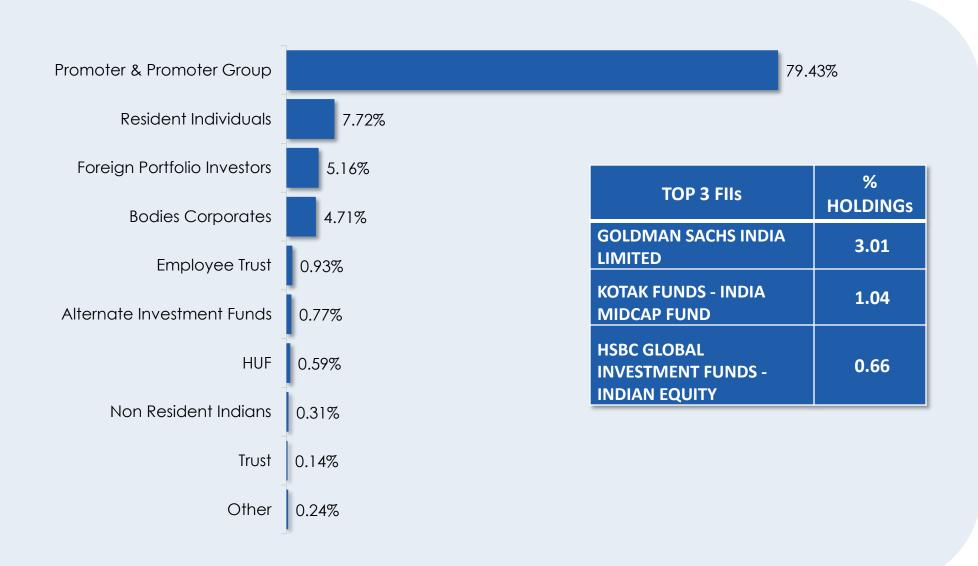
- MS Orthopaedics
- AO Basic Course (London)
- F.A.O.A.A (Switzerland)
- F.A.I.S.F (Germany)

### **KEY ACHIEVEMENTS:**

- Over two and a half decades of professional work experience across UK, USA and India. Serving as Director, Department of Knee Replacement at Shalby Hospitals since 1993
- Dr. Shah innovated zero '0' Technique in 2011 and was awarded the Double Helical Award 2017, for the innovation
  - o Reduction of surgery time: 2.5 hours to 22 minutes
  - o Reduction in patient stay: 15 days to 3 days
  - o Drastic fall in infection rates due to minimum incision
- Invented the OS Needle, which is thick bore reverse cutting needle used in attaching soft tissues to the bone. Before the invention of the Needle, surgeons had to use complicated soft tissue procedures that had a very high failure rate. The needle can be attached with commonly available vicryl thread
- President of Indian Society of Hip & Knee Surgeons (ISHKS) for the year 2010-11
- Part of joint international faculty for development of new joints by Zimmer Inc., USA
- Receiver of several awards and accolades by reputed organizations

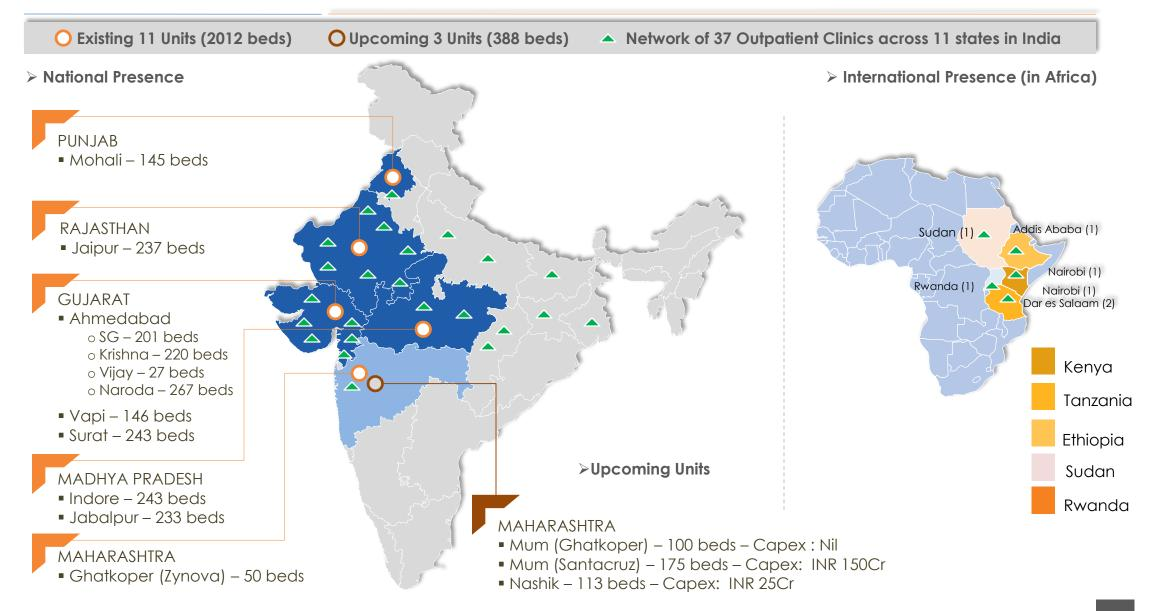
### SHAREHOLDING PATTERN AS ON 31st DEC 2019





### **OUR PRESENCE**









# **OPERATIONAL PERFORMANCE**

# PERFORMANCE SYNOPSIS - Q3 FY 20

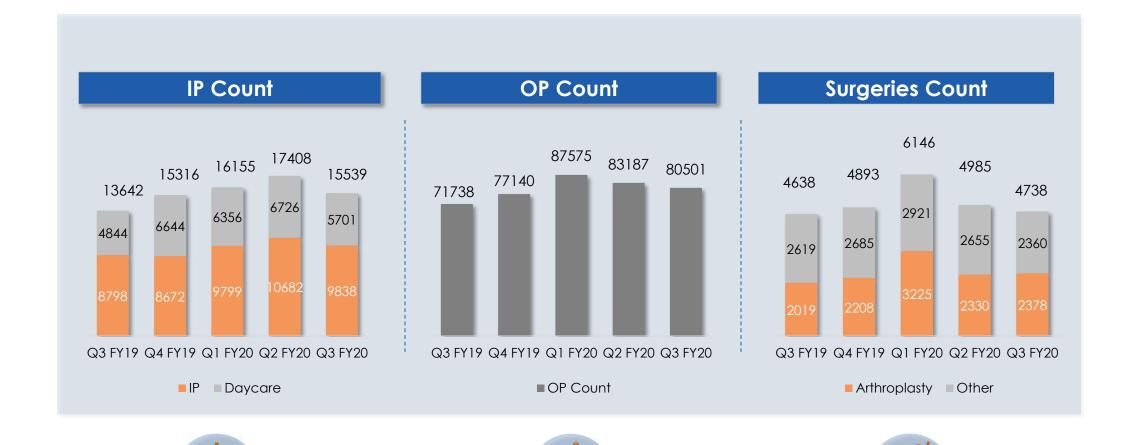


Particulars	Q2 FY20	Q3 FY19	Q3 FY20	Growth Q3 FY19 Vs Q3 FY20(%)
Total Revenue (INR million)	1278.79	1,151.13	1229.15	6.78%
Total EBITDA (INR million)	301.32	213.34	240.67	12.81%
EBITDA Margin (%)	23.56%	18.53%	19.58%	
Bed Capacity (Nos.)	2012	2012	2012	-
Operational Beds (Nos.)	1200	1102	1200	8.89%
Average Length of Stay (without Daycare)	4.28	4.15	4.26	-
Occupancy (Beds)	473	397	456	14.86%
Occupancy (%) (based on operational beds)	39%	36%	38%	-
In-Patient Count (Nos.)	10682	8796	9838	11.85%
Day-Care Patient Count (Nos.)	6726	4846	5701	17.64%
Out patient Count (Nos.)	83187	71738	80501	12.22%
Surgeries Count	4985	4638	4738	2.16%
ARPOB (In Rs.)	29,399	31,517	29,299	-7.04%

Note: The operational bed count of 1,200 considers 36 operational beds at Zynova-Shalby Hospital, Mumbai, for which no other operational parameters are tracked

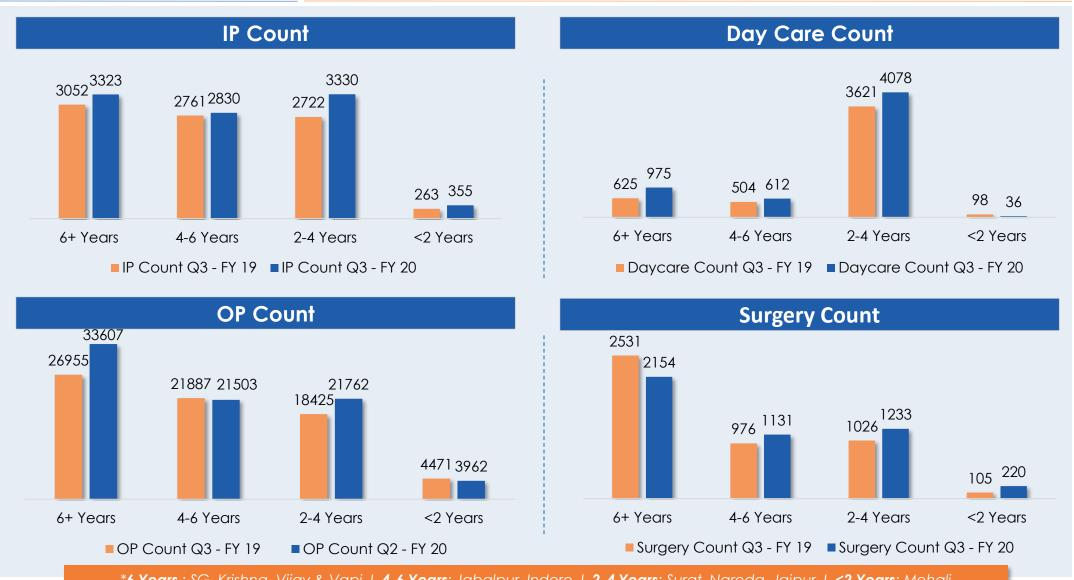
# IP, OP, SURGERIES - QUARTERLY TREND





### IP, OP, SURGERIES - MATURITY WISE QUARTERLY TREND





\*6 Years: SG, Krishna, Vijay & Vapi | 4-6 Years: Jabalpur, Indore | 2-4 Years: Surat, Naroda, Jaipur | <2 Years: Mohali

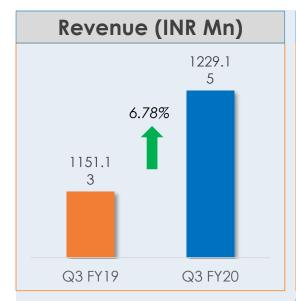


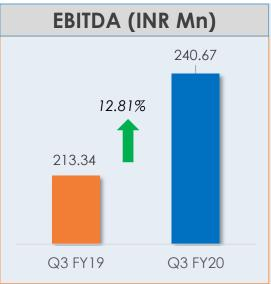


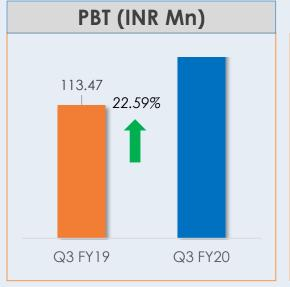
# FINANCIAL PERFORMANCE

## KEY FINANCIAL PARAMETERS - Q3 FY20

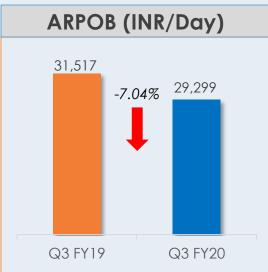


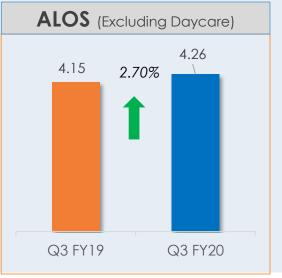














# FINANCIAL HIGHLIGHTS - Q3 FY 20

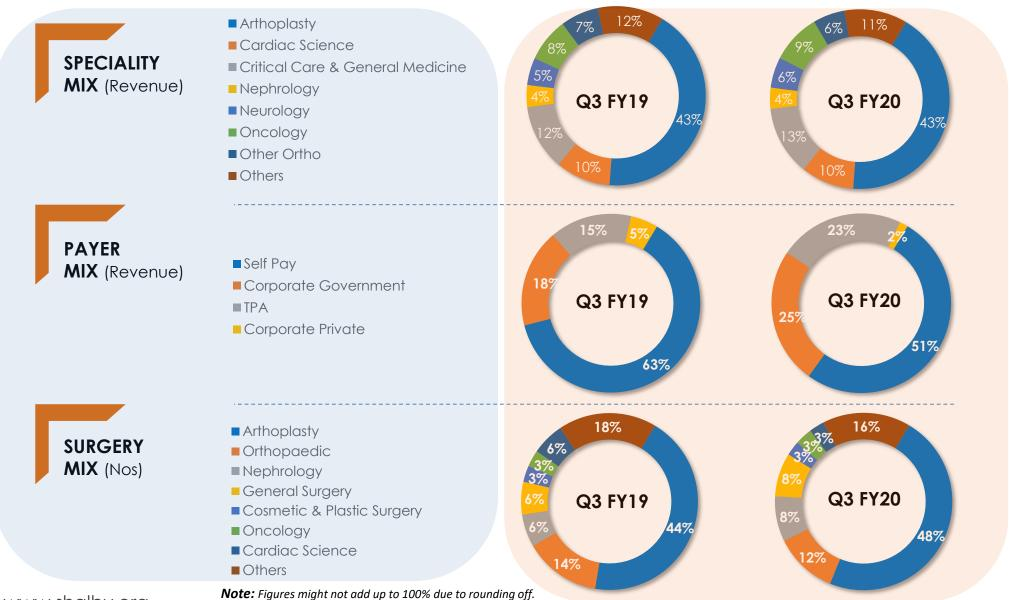


(Values in INR Mn)

Particulars	Q2 FY20	% of Revenue	Q3 FY19	% of Revenue	Q3 FY20	% of Revenue	Growth Q3 FY19 Vs Q3 FY20(%)
Revenue from Operations	1258.33		1,129.67		1207.70		6.91%
Other Income	20.46		21.46		21.45		-0.05%
Total Income	1278.79		1,151.13		1229.15		6.78%
Expenses							
Materials & Consumables	313.23	24.49%	298.48	25.93%	354.19	28.82%	18.67%
Fees to Doctors and Consultants	316.10	24.72%	310.99	27.02%	291.30	23.70%	-6.33%
Other Operative Expenses	43.88	3.43%	35.35	3.07%	36.84	3.00%	4.21%
Employee Costs	209.68	16.40%	215.81	18.75%	207.28	16.86%	-3.95%
Administrative Expenses	78.38	6.13%	58.69	5.10%	78.95	6.42%	34.50%
Advt. & Promotion	16.19	1.27%	18.47	1.60%	19.92	1.62%	7.85%
Total Operational Expenses	977.47	76.44%	937.79	81.47%	988.48	80.42%	5.41%
EBITDA	301.32	23.56%	213.34	18.53%	240.66	19.58%	12.81%
Finance Cost	10.46		14.64		13.04		
Depreciation & Amortization Expense	91.56		85.23		88.53		
Profit before tax (PBT)	199.30		113.47		139.10		22.59%
Tax Expense	70.33		-15.43		56.28		
Profit after tax (PAT)	128.97	10.09%	128.90	11.20%	82.82	6.74%	-35.75%

# REVENUE MIX - Q3 FY19 Vs Q3 FY20





# MATURITY PROFILE - Q3 FY19



Buckets	Units					
6+ Years	Sg , Krishna , Vapi , Vijay					
4-6 Years	Jabalpur, Indore					
2-4 Years	Jaipur , Surat , Naroda					
<2 Years	Mohali					

### >OPERATIONAL PARAMETERS

#	Parameters	6 Years+	4-6 Years	2-4 Years	<2 Years	Total
1	Total Bed Capacity	594	476	747	145	1962
2	Operational Beds	382	361	275	34	1052
3	Avg. Occupied Beds	149	121	112	15	397
4	Occupancy (%)	39%	34%	41%	44%	36%

### >FINANCIAL PARAMETERS

#	Parameters	6 Years+	4-6 Years	2-4 Years	<2 Years	Total
1	Revenue Share	50%	22%	25%	3%	100%
1A	Arthoplasty	30%	4%	8%	1%	43%
1B	Non-Arthoplasty	20%	18%	17%	2%	57%
2	EBITDA %	31.43%	9.36%	11.15%	1.58%	18.53%
3	ARPOB ( RS. )	40,757	22,775	28,475	32,969	31517
4	ALOS ( DAYS )	4.49	4.03	3.79	5.25	4.15

# MATURITY PROFILE - Q3 FY20



Buckets	Units
6+ Years	Sg , Krishna , Vapi , Vijay
4-6 Years	Jabalpur, Indore
2-4 Years	Jaipur , Surat , Naroda
<2 Years	Mohali

### >OPERATIONAL PARAMETERS

#	Parameters	6 Years+	4-6 Years	2-4 Years	<2 Years	Total
1	Total Bed Capacity	613	488	766	145	2012
2	Operational Beds	437	330	324	73	1200*
3	Avg. Occupied Beds	158	139	142	17	456
4	Occupancy (%)	36%	42%	44%	23%	38%

### >FINANCIAL PARAMETERS

#	Parameters	6 Years+	4-6 Years	2-4 Years	<2 Years	Total
1	Revenue Share	46%	23%	27%	4%	100%
1A	Arthoplasty	29%	4%	9%	1%	43%
1B	Non-Arthoplasty	18%	19%	18%	2%	57%
2	EBITDA %	31.87%	15.38%	16.09%	-12.14%	19.58%
3	ARPOB ( RS. )	39,193	21,403	25,761	31,455	29,299
4	ALOS ( DAYS )	4.66	4.51	4.05	4.41	4.26

\*In 1200, Zynova's 36 operational beds have also been included





# **OTHER KEY UPDATES**

### **CLINICAL HIGHLIGHTS**





Amarnath Gupta, Chattisgarh

### Surgery: Septic Arthritis of the left hip joint

Patient was suffering from Septic Arthritis of left hip joint. He underwent many unsuccessful treatments including incision & drainage. Patient was then treated under Dr. Vikram Shah at Krishna Shalby. Since then, not only significant improvement has been seen but also he has been able to keep well & happy.



### Hari Kumar Sharma, Ahmedabad

### **Surgery: Knee Replacement**

Following his wife's successful bilateral knee replacement, the patient (aged 93) & his family were surprised to witness the quite short & effective journey – right from surgery to the recovery. Exceeding the expectations, as always.



Mansukh Patar, Gondal

### **Surgery: Kidney Transplant**

Patient was in a dire need of a solution to his kidney problems. Following multiple dialysis, he was advised to go to Shalby, given its reputation in this domain. Dr. Kamal Goplani successfully transplanted the kidney. Indeed, the patient is feeling better to get back to be healthy again.



Sayali Yaul, Maharashtra

### **Surgery: Rheumatoid Arthritis**

6 years ago, the patient had started having pain in certain body parts including joints. After consulting many doctors & undergoing Ayurvedic & Homeopathic treatments, she finally met Dr. Vikram Shah & got her bilateral knee as well as hip replacements done successfully.

### SHALBY ACADEMY





### Ganpat University & Shalby Academy

MOU signed date – 22<sup>nd</sup> NOV, 2019

Shalby Signed off its academic partnership with Ganpat University in the presence of Padmasree Ganpatbhai Patel (President and Patron of Ganpat University), Dr. Vikram Shah (CMD Shalby Ltd) and Dr. Mahendra Sharma (Vice Chancellor) & Mr. Shanay Shah (Director)



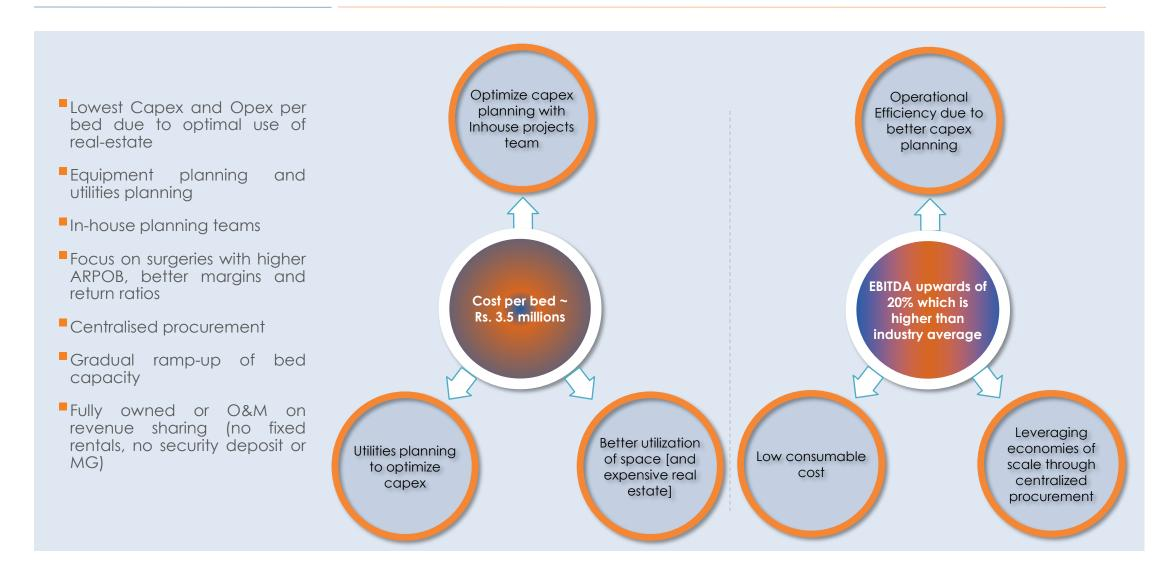
### **UPES, Dehradun & Shalby Academy**

MOU signed date – 13th DEC, 2019

Another milestone for the team. Shalby Academy signed an MOU with University of Petroleum and Energy Studies (UPES) Dehradun to run Post Graduate Program in Healthcare Management.

### BUSINESS MODEL – FEATURES OPTIMISING CAPEX AND OPEX

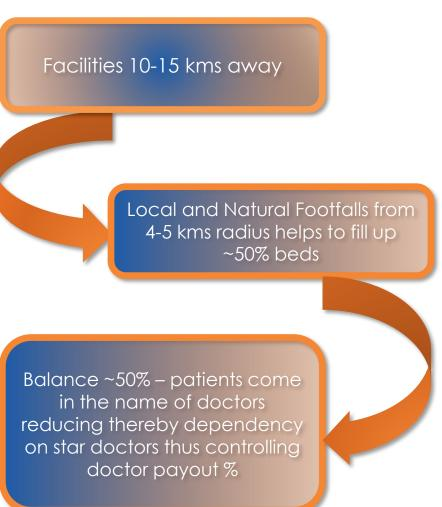




# TYPICAL CONCEPT OF 200 (±20%) BED CAPACITY SET-UP

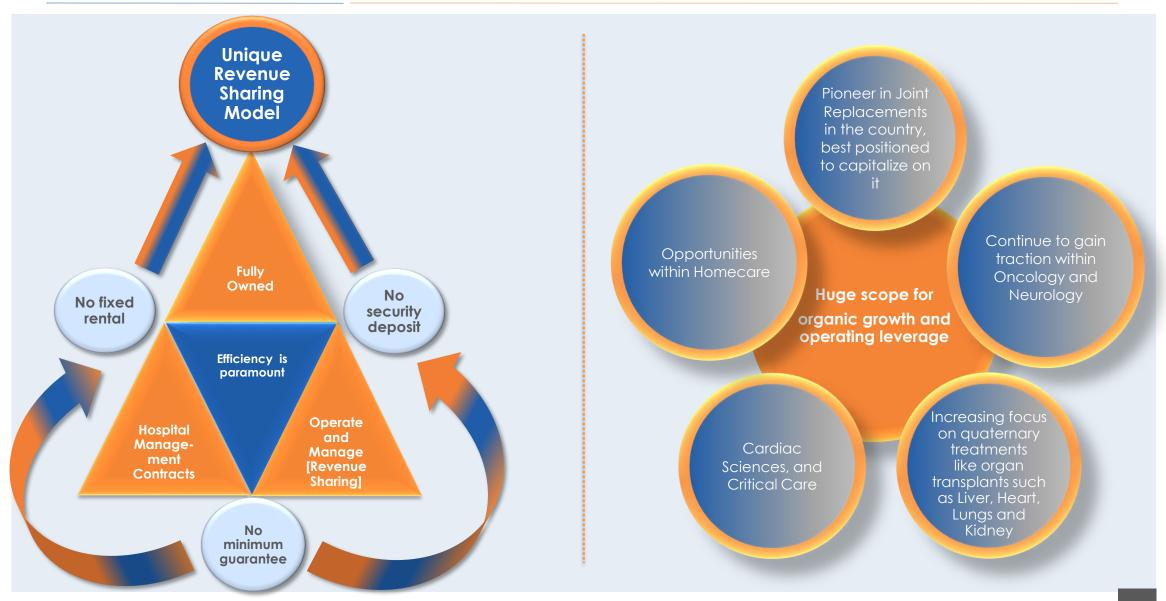






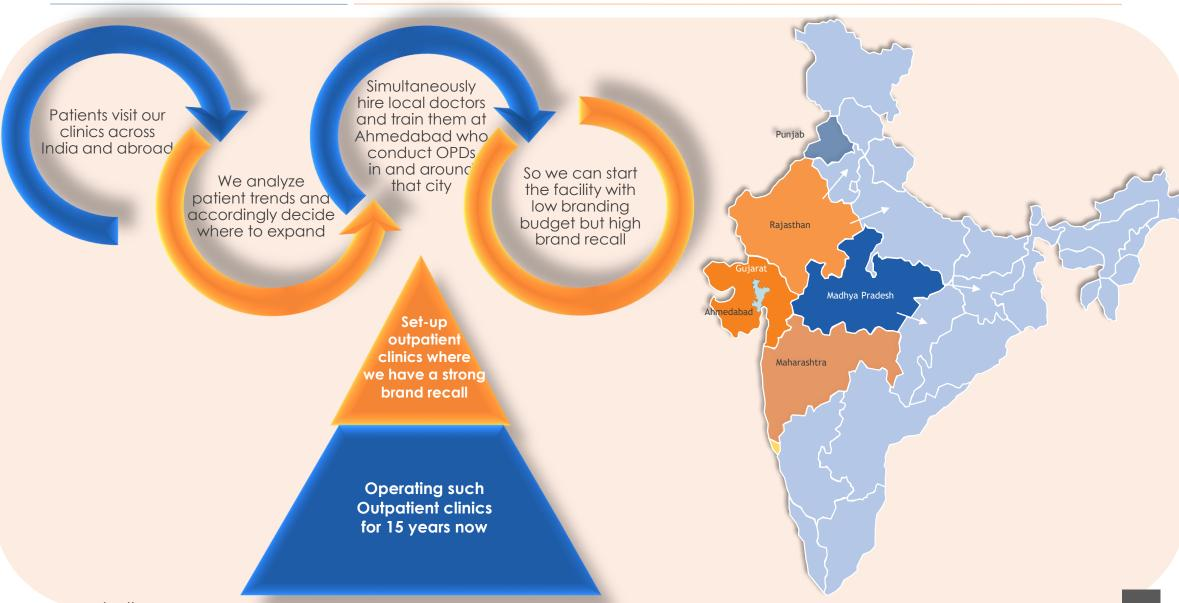
### **OUR BUSINESS MODEL & GROWTH DRIVERS**





## **ROLE OF OPD FOR EXPANSION**

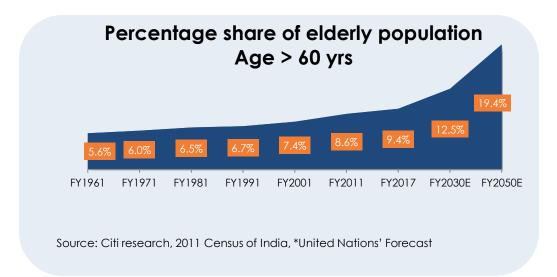


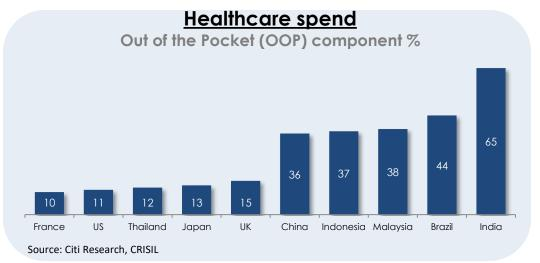


### SILVER LININGS IN THE HEALTHCARE SEGMENT



Global as well as Indian cues such as ever increasing % share of elderly population, favorable shift towards urbanization & rising OOP healthcare spends – foster positive developments in the Indian Hospital space.



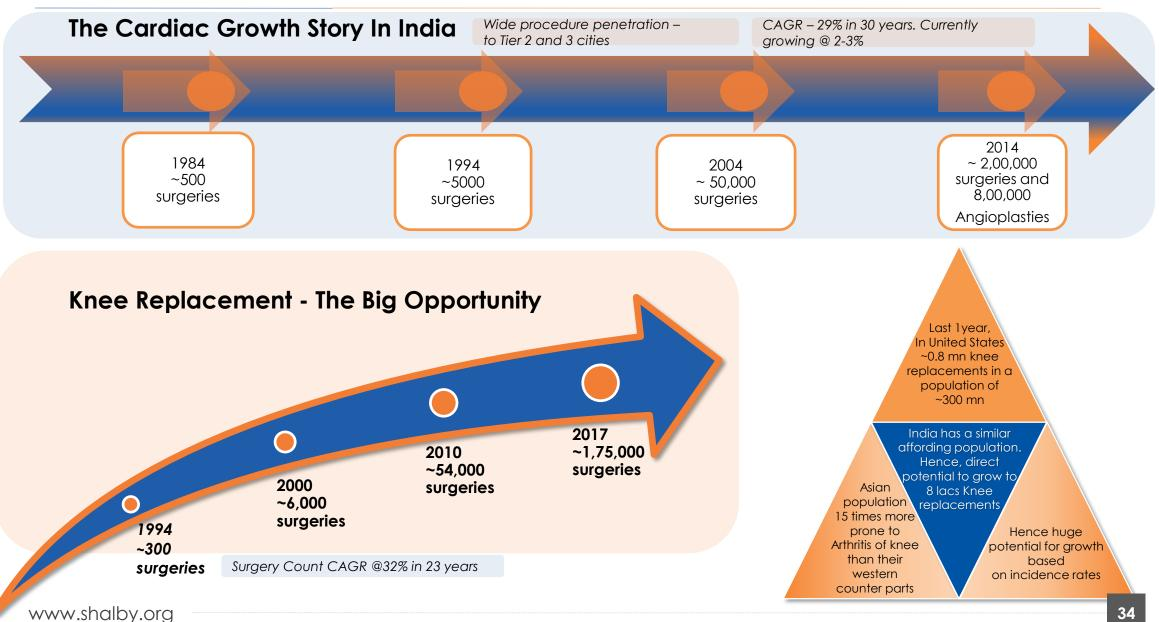




- Elderly population (60+ years) in India is expected to grow by 64% between 2015 and 2030 and the share of population over the age of 60 years is projected to increase from 9.4% in 2017 to 12.5% in 2030 and 20% in 2050 – more scope for already expanding healthcare services.
- Private healthcare players are well placed to benefit from rising urbanization and affluence levels.
- Higher out of the pocket spending, poor affordability and limited infrastructure are some of the key reason behind a low healthcare spending in India.

### **EMERGING MARKET TRENDS**





34

### CONDUCIVE GOVERNMENT POLICIES DESPITE CHALLENGES



Swastha Bharat, Smriddha Bharat. Demographic dividend realization impossible without proper healthcare

Rashtriya Samaj Beema Yojana: 100 million families will get Rs 500,000 per year for their families to cover secondary and tertiary hospital expenses





100% depreciation on capex incurred, MAT credit can be availed for 15 years, all healthcare education and training services exempted from GST. GOI has proposed budget of Rs. 69,000 Cr. in fiscal year 20-21 for Healthcare sector.

State Policies include capital subsidy on purchase of medical equipment, capital investment subsidy on construction of tertiary-care hospitals and interest subvention, along with several other benefit



## **THANK YOU**



**SHALBY LIMITED I** Regd Off: Opp. Karnavati Club, S.G. Road, Ahmedabad – 380015, Gujarat, India. Phone: 079 4020 3000 Fax: +91 79 4020 3120 |

Website: www.shalby.org | CIN: L85110GJ2004PLC044667